SHEET

FP12-2.3



www.fulbat.com - G FULBAT



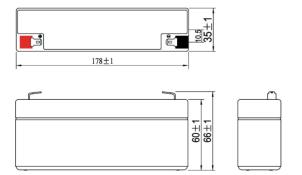




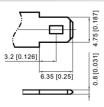
FP Series are general purpose batteries with 5 years design life in float service. With advanced AGM valve regulated technology and high purity raw material, the FP series batteries ensure high performance and reliable standby service life. They have been designed specifically for applications such as security & alarm systems, UPS, Telecom, power grid, medical equipment and emergency lighting. It can also be used for light cycling use. For intensive cycling, the FPC or FPG cyclic ranges are recommended.

DIMENSIONS & WEIGHT

LENGHT	178±2mm
WIDTH	35±1mm
TOTAL HEIGHT	66±1mm
WEIGHT	0.96kg (tolerance ± 3%)



TERMINAL (MM)



SPECIFICATION							
Nominal voltage	12V (6 cells)						
Nominal capacity	2.3Ah (20hr)						
Design life	5 years at 20°C						
Internal resistance	Approx $90m\Omega$						
Terminal	TI						
Max. discharge current	34.5A (5 sec)						
Reference capacity	2.30Ah (20hr, 1.80V/cell, 25°C/77°F) 2.14Ah (10hr, 1.80V/cell, 25°C/77°F) 1.93Ah (5hr, 1.75V/cell, 25°C/77°F) 1.69Ah (3hr, 1.75V/cell, 25°C/77°F) 1.40Ah (1hr, 1.60V/cell, 25°C/77°F)						
Charge voltage							
Standby use voltage	13.5V ~ 13.8V 25°C/77°F						
D 1 1	Temperature compensation: -10mV/°C/Cell						
Cycle use voltage	14.4V ~ 15.0V 25°C/77°F Temperature compensation: -15mV/°C/Cell						
Operating temp. range	Discharge: -15°C ~ 50°C Charge: 0°C ~ 40°C Storage: -15°C ~ 40°C						
Nominal operating temp. range	25°C ± 3°C / 77°F ± 5°F						
Self discharge	Can be stored for up to 6 months at 25°C/77°F and then recharging is recommended. Monthly self-discharge ratio is less than 3% at 25°C/77°F						
Capacity affected by temp.	40°C/104°F 103% 25°C/77°F 100% 0°C/32°F 86%						
Container material	A.B.S. UL94-HB UL94-VO optional						

APPLICATIONS



Security





Telecom

Emergency

Data Center

APPROVALS

ISO9001 - Quality management system IS014001 - Environnmental management System Approved for transport by Air (IATA) Designed in accordance with IEC 60896-21/22



DATA SHEET

FP12-2.3



www.fulbat.com - @ FULBAT

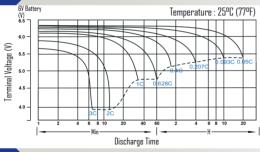
CONSTANT CURRENT DISCHARGE (AMPERES) AT 25°C/77°F

F.V/Time	5min	10min	15min	20min	30min	45min	1h	2 h	3h	4h	5h	6h	8h	10h	20h
1.85V/cell	4.42	3.08	2.54	2.20	1.77	1.36	1.11	0.679	0.517	0.425	0.361	0.312	0.248	0.207	0.114
1.80V/cell	5.43	3.67	2.94	2.49	1.96	1.48	1.20	0.721	0.544	0.447	0.376	0.326	0.258	0.214	0.115
1.75V/cell	6.43	4.15	3.25	2.71	2.09	1.57	1.26	0.752	0.563	0.461	0.386	0.334	0.265	0.218	0.116
1.70V/cell	7.30	4.58	3.51	2.91	2.19	1.63	1.31	0.783	0.581	0.472	0.396	0.342	0.269	0.222	0.118
1.65V/cell	8.05	4.93	3.72	3.06	2.29	1.70	1.37	1.37	1.37	0.482	0.405	0.349	0.273	0.225	0.120
1.60V/cell	8.45	5.13	3.87	3.15	2.35	1.74	1.40	0.831	0.610	0.494	0.413	0.356	0.356	0.229	0.121

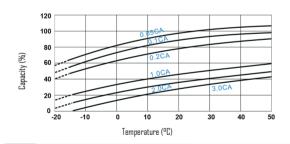
CONSTANT POWER DISCHARGE (WATTS/CELL) AT 25°C/77°F

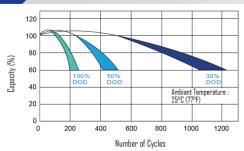
F.V/Time	5min	10min	15min	20min	30min	45min	1h	2 h	3h	4h	5h	6h	8h	10h	20h
1.85V/cell	8.33	5.86	4.88	4.27	3.45	2.66	2.19	1.34	1.03	0.848	0.722	0.627	0.500	0.416	0.230
1.80V/cell	10.1	6.93	5.61	4.79	3.79	2.89	2.34	1.42	1.07	0.886	0.748	0.650	0.515	0.428	0.231
1.75V/cell	11.8	7.76	6.13	5.17	4.02	3.05	2.45	1.47	1.11	0.908	0.764	0.662	0.526	0.434	0.232
1.70V/cell	13.3	8.46	6.58	5.51	4.19	3.15	2.54	1.52	1.14	0.925	0.778	0.674	0.530	0.439	0.235
1.65V/cell	14.5	8.99	6.87	5.73	4.33	3.25	2.63	1.56	1.16	0.940	0.792	0.684	0.536	0.443	0.237
1.60V/cell	14.9	9.24	7.08	5.84	4.41	3.29	2.67	1.60	1.18	0.957	0.803	0.694	0.545	0.448	0.237

DISCHARGE CHARACTERISTICS



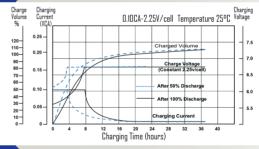
TEMPERATURE EFFECTS IN RELATION TO BATTERY CAPACITY



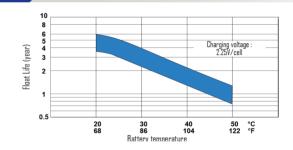


Testing condition Discharging:current 0.17C A(FV1.7V/cell); Charging:current 0.25C max, voltage 2.45V/cell; Charging volume:125% of discharged

FLOAT CHARGING CHARACTERISTICS



EFFECT OF TEMPERATURE ON LONG TERM FLOAT LIFE





Storage Times (Months)

- A No supplementary charge required (carry out supplementary charge before use if 100% capacity is required)
- B Supplementary charge required before use. Optional charging way as below:

 1. Charged for above 3 days at limited current 0.25CA and constant voltage 2.25V/cell
- Charged for above 20 hours at limted current 0.25CA and constant voltage 2.45V/cell
 Charged for 8-10 hours at limited current 0.05CA
- Supplementary charge may often fail to recover the capacity. The battery should never be left standing till this is reached

